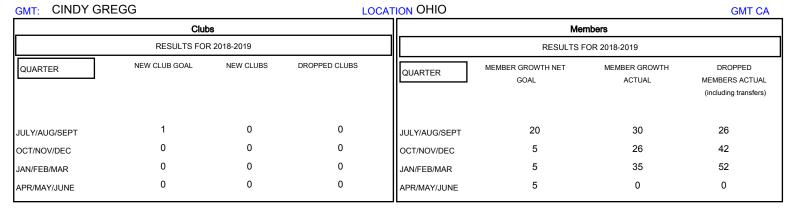
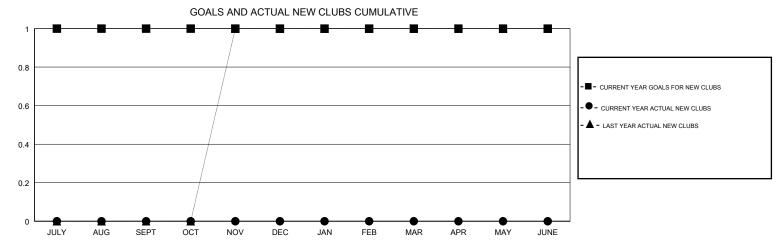


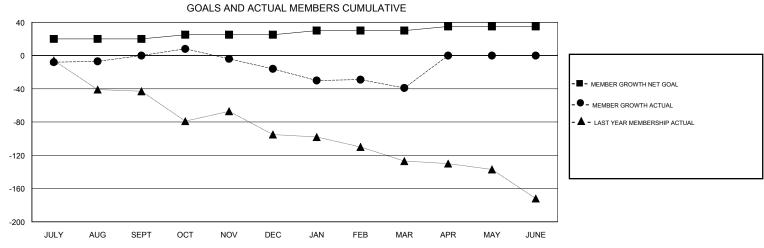
MONTHLY MEMBERSHIP PROGRESS REPORT

District 13 OH3

Results as of: 03/31/2019







DROPPED CLUBS: 0 DROPPED MEMBERS		28 CLUBS OF 56 ADDED 1 OR MORE NEW MEMBERS	GENDER DISTRIBUTION MALE 1,028 (68.85%) FEMALE 465 (31.15%) Women Percentage Fiscal Year Goal: 40%	
DECEASED	21	CLICK HERE FOR CUMULATIVE MEMBERSHIP DATA	TOTAL FAMILY UNIT MEMBERS	283
CLUB CANCELLED OTHER	0 99		FAMILY MEMBERS PAYING HALF DUES	147
TOTAL	120			